

April 25, 2024

Daily Currency & Commodities Outlook

Daily Recommendations						
Commodity/Index	Expiry	Action	Entry	Target	Stop Loss	Time Frame
Crude Oil	Mav	Buv	6800-6810	6950	6740	Intraday

Research Analysts

Jay Thakkar jay.thakkar@icicisecurities.com Raj Deepak Singh rajdeepak.singh@icicisecurities.com

Saif Mukadam saif.mukadam@icicisecurities.com Anup Sahu anup.sahu@icicisecurities.com

Daily Snapshot



News and Developments

- Spot gold prices steadied near \$2320 as most investors remained cautious ahead of the key economic numbers from US, which would bring more clarity on future interest rate path. Meanwhile stronger dollar and higher US treasury yields checked the upside in the bullions.
- Dollar index traded higher after improved US durable goods order data last month. The durable goods order improved to 2.6% last month against previous reading of 1.3%
- 10 year US treasury yields moved towards 4.658% and the 2 year US treasury yields also edged higher to 4.94%.
- NYMEX crude oil prices pared its earlier gains and settled lower despite a sharp drop in the crude oil inventory. Recent EIA inventory data reported a drawdown of 6.4M barrels last week amid strong exports. Further, Stronger dollar and easing risk premiums weighed on the oil prices to slide below the \$83 mark. Risk premiums continued to decline as lower expectation of military escalation between Iran and Israel eased concerns of tighter sanction on Iran.
- Copper prices traded higher amid supply concerns after Chile trimmed its production forecast for the year 2024 to 5.51 million MT from 5.63 million MT. Meanwhile stronger dollar capped its upside momentum.
- Natural gas futures lost more than 5% yesterday on forecast of reduced heating demand. Further, decline in export numbers also weighed on the gas prices to trim erase its earlier gains.

	Price Pe	erformance	1	
Commodity	LTP (₹)	Change	LTP (\$)	Change
Gold	71050	0.03%	2316.17	-0.25%
Silver	80497	-0.22%	27.16	-0.53%
Copper	843.1	0.66%	9773.50	0.69%
Aluminium	243.0	0.81%	2603.00	0.93%
Zinc	244.9	-1.11%	2805.00	0.45%
Lead	187.6	-2.01%	2196.50	0.55%
WTI Crude Oil	6889	-0.56%	82.81	-0.66%
US Nat Gas	168.0	-3.11%	1.65	-8.77%

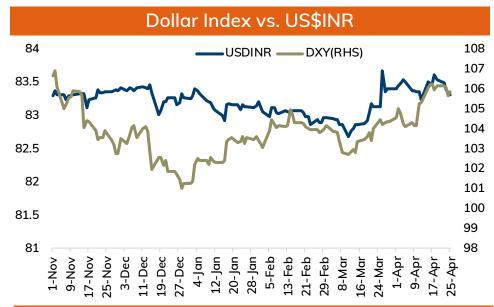
Domestic Currencies						
Futures	Close	% Change	Open Interest	Change in OI	Volume	Change in Vol
USDINR (26th Apr)	83.32	-0.04%	2072772	-585511	950783	47752
EURINR (26th Apr)	89.01	0.13%	27432	-2549	5582	-4546
GBPINR (26th Apr)	103.65	0.47%	33504	-4159	7580	-4357

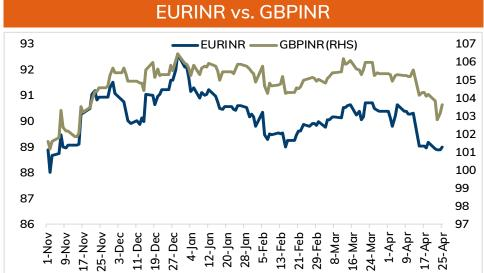
		Daily Stre	itegy i o	now ar	•	
Commodity/Index	Expiry	Action	Entry	Target	Stoploss	Comment
Natural Gas	May	Buy	170-171	179	166	Exit in Loss

Daily Strategy Follow-up

Currency Outlook







Rupee Outlook

- Rupee appreciated marginally yesterday amid soft dollar, decline in crude oil prices and positive domestic market sentiments. However, sharp gains were prevented amid dollar demand from importers.
- Rupee is likely to appreciate today amid soft dollar and decline in crude oil prices. Dollar is moving south as fresh data showed new orders for key US manufactured capital goods increased moderately in March but the data for the prior month was revised lower. Meanwhile, sharp gains may be prevented as all eyes will be on slew of economic data from US to get cues on the potential timeline of rate cuts by the Federal Reserve. As per CME FedWatch tool market expects easing cycle to start from September. USDINR April likely to slip towards 83.20 level (89-Day EMA) as long as it stays below 83.40 level (10-Day EMA).

Euro and Pound Outlook

- Euro inched lower by 0.02% yesterday amid firm dollar. However, sharp downside was cushioned on improved economic data from euro zone and hawkish comments from ECB Governing Council member Nagel. German April IFO business climate index rose more than expected to an 11-month high. For today, EURUSD is likely to hold the support near 1.0690 level (10-Day EMA) and rise towards 1.0730 levels (20-Day EMA) amid soft dollar and divergence in monetary policy between Fed and ECB. EURINR April is likely to rise towards 89.40 levels as long as it trades above 88.90 levels.
- Pound is expected to find the floor near 1.2430 level and rise towards 1.2505 level (20-Day EMA) amid weakness in dollar. Meanwhile, expectation of disappointing economic data from Britain may prevent sharp upside in pair. Additionally, BoE officials suggested that central bank is more confident that price pressure is ebbing, indicating interest rate cuts. GBPINR April is likely to rise further towards 104.00 level (10-Day EMA) as long as it stays above 103.50 levels

Metal's Outlook







Bullion Outlook

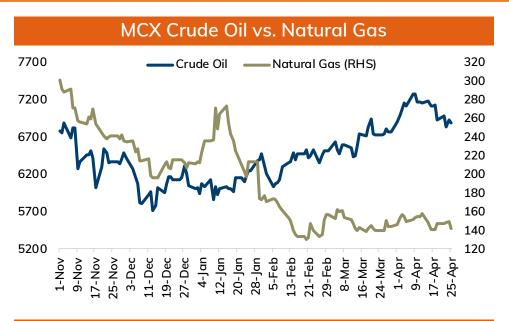
- Spot gold is expected to face the hurdle near \$2335 and move towards the initial support at \$2290 amid reduced safe haven demand. Further higher treasury yields would also cap its upside. The focus will remain on the US advance GDP numbers, which could bring further clarity in future rate path. Better than expected growth numbers would push the odds of rate cut lower and weigh on the bullions. Furthermore, positive risk sentiments and diminishing probability of rate cut would limit the upside in the bullions.
- MCX Gold June is expected to face the hurdle near 71500 and move lower towards 70600. Only close below 70600, it would turn weaker and slide further towards 70000.
- MCX Silver May is expected to face the resistance at 81400 and move lower towards 79400. Only a move below 79400, it would open the doors towards 78200.

Base Metal Outlook

- Copper prices are expected to hold its gains and trade higher amid tight supplies. Depleting inventory in the global markets after the move from the US and UK to restrict the Russian bound metals to the exchange warehouses would keep prices to stay higher. Further, improved risk appetite on expectation of improved economic data from US would also support the base metals to hold its gains.
- For the day MCX Copper May is expected to find support near 844 and move towards 855. Only close below 844 it would weaken towards 838.
- Aluminum is expected to face the hurdle near 241 and move towards the support near 234.

Energy Outlook





	Daily Co	ommodit	y Pivot L	evels	
Commodity	S2	S1	Pivot	R1	R2
Gold	70411	70730	71050	71369	71689
Silver	79818	80158	80606	80946	81394
Copper	836.7	839.9	843.8	847.0	850.8
Aluminium	235.1	239.1	242.9	246.9	250.7
Zinc	239.5	242.2	247.1	249.8	254.7
Lead	182.0	184.8	189.8	192.6	197.6
Crude Oil	6818	6854	6916	6952	7014
Nat Gas	161	164	171	175	181

Energy Outlook

- NYMEX Crude oil is expected to find support near \$81 and move back towards the \$84 mark amid risk of expanding conflict in the Middle East after Israel continued its attack on northern Gaza strip for the second day in a row. Further, sanction on Iran would hurt the global supplies. Moreover, hopes of better demand from US ahead of summer driving season would provide necessary support to the oil prices. On the other hand, higher for longer interest rate outlook by the Fed would check any major upside in price.
- MCX Crude oil May future is likely to hold the support near 6750 and move back towards 7000. Only a sustained move above 7000 it would rise towards 7100 mark.
- Natural gas is expected to remain under pressure amid forecast of mild US temperature and elevated inventories. MCX May future is expected to face the hurdle near 176 and move lower towards 164.

Daily Currency Pivot Levels					
Futures	S2	S1	Pivot	R1	R2
US\$INR (Apr)	83.24	83.28	83.31	83.35	83.38
US\$INR (May)	83.32	83.35	83.39	83.42	83.45
EURINR (Apr)	88.81	88.91	89.06	89.16	89.31
EURINR (May)	89.01	89.11	89.28	89.38	89.55
GBPINR (Apr)	103.30	103.47	103.59	103.76	103.88
GBPINR (May)	103.92	104.08	104.17	104.33	104.42
JPYINR (Apr)	53.69	53.74	53.82	53.87	53.95
JPYINR (May)	54.21	54.27	54.36	54.41	54.50

Key Parameters



Major Currency Pairs					
Currencies	Close	Pvs. Close	% Change		
DXY	105.86	105.68	0.17%		
US\$INR	83.32	83.34	-0.03%		
EURUSD	1.0699	1.0701	-0.02%		
EURINR	89.03	88.84	0.22%		
GBPUSD	1.2464	1.2449	0.12%		
GBPINR	103.55	103.01	0.52%		

	10 year government - Global Bon	ds Yields
Country	Close Pvs. C	lose Change
India	7.185 7.	164 0.021
US	4.642 4.	0.0413
Germany	2.588 2.	502 0.086
UK	4.334 4.	241 0.093
Japan	0.905 0.	889 0.016

	US Crude Stocks Cr	lange (Barre	IS)
Release Date	Time (IST)	Actual	Forecast
25-04-2024	8:00 PM	-6.4M	1.6M
17-04-2024	8:00 PM	2.7M	1.6M
10-04-2024	8:00 PM	5.8M	0.9M
03-04-2024	8:00 PM	3.2M	-0.3M
27-03-2024	8:00 PM	3.2M	-0.7M
20-03-2024	8:00 PM	-2.0M.	-0.9M
13-03-2024	8:00 PM	-1.5M	0.9M

LME Warehouse Stocks (Tonnes)					
Commodity	Current Stock	Change in Stock	% Change		
Copper	120225	-375	-0.31%		
Aluminium	496550	-750	-0.15%		
Zinc	255100	-750	-0.29%		
Lead	265225	-3525	-1.31%		
Nickel	76878	0	0.00%		
NICKEI	70878	U	U.		

Economic Calendar



Date & Time (IST)	Country	Data & Events	Actual	Expected	Previous	Impact
Monday, April 22, 2024						
6:45 AM	China	1-y Loan Prime Rate	3.45%	3.45%	3.45%	Medium
6:45 AM	China	5-y Loan Prime Rate	3.95%	3.95%	3.95%	Medium
7:30 PM	Europe	Consumer Confidence	-15	-14	-15	Medium
Tuesday, April 23, 2024						
12:45 PM	Europe	French Flash Manufacturing PMI	44.9	46.9	46.2	High
1:00 PM	Europe	German Flash Manufacturing PMI	42.2	42.8	41.9	High
1:30 PM	Europe	Flash Manufacturing PMI	45.6	46.5	46.1	Medium
2:00 PM	UK	Flash Manufacturing PMI	48.7	50.3	50.3	High
7:15 PM	US	Flash Manufacturing PMI	49.9	52	51.9	High
7:15 PM	US	Flash Services PMI	50.9	52	51.7	High
7:30 PM	US	New Home Sales	693K	668K	662K	Medium
7:30 PM	US	Richmond Manufacturing Index	-7	-7	-11	Medium
Wednesday, April 24, 2024						
1:30 PM	Europe	German ifo Business Climate	89.4	88.9	87.8	Medium
6:00 PM	US	Core Durable Goods Orders m/m	0.20%	0.30%	0.30%	Medium
6:00 PM	US	Durable Goods Orders m/m	2.60%	2.50%	1.30%	Medium
8:00 PM	US	Crude Oil Inventories	-6.4M	1.7M	2.7M	Medium
Thursday, April 25, 2024						
6:00 PM	US	Advance GDP q/q	-	2.50%	3.40%	High
6:00 PM	US	Unemployment Claims	-	215K	212K	High
7:30 PM	US	Pending Home Sales m/m	-	0.90%	1.60%	High
8:00 PM	US	Natural Gas Storage	-	-	50B	Medium
Friday, April 26, 2024						
Tentative	Japan	BOJ Policy Rate	-	<0.1%	<0.1%	High
6:00 PM	US	Core PCE Price Index m/m	-	0.30%	0.30%	High
7:30 PM	US	Revised UoM Consumer Sentiment	-	77.8	77.9	High





Pankaj Pandey Head – Research pankaj.pandey@icicisecurities.com

ICICI Direct Research Desk,

ICICI Securities Limited,

Third Floor, Brillanto House,

Road No 13, MIDC,

Andheri (East)

Mumbai – 400 093

research@icicidirect.com

Disclaimer



I/We, Jay Thakkar MBA (Finance), Raj Deepak Singh BE, MBA (Finance), Saif Mukadam BSc, MMS (Finance), Anup Sahu BSc, MBA (Finance) Research Analysts, authors and the names subscribed to this report, hereby certify that his discussed in this research report accurately reflect our views about the subject issuer(s) or securities. We also certify that no part of our compensation was, is, or will be directly or indirectly related to the specific recommendation(s) or view(s) in this report. In the preceding twelve months and do not serve as an officer, director or employee of the companies mentioned in the report.

Terms & conditions and other disclosures:

ICICI Securities Limited (ICICI Securities) is a full-service, integrated investment banking and is, inter alia, engaged in the business of stock brokering and distribution of financial products.

ICICI Securities is Sebi registered stock broker, merchant banker, investment adviser, portfolio manager and Research Analyst. ICICI Securities is registered with Insurance Regulatory Development Authority of India Limited (IRDAI) as a composite corporate agent and with PFRDA as a Point of Presence. ICICI Securities Limited Research Analyst SEBI Registration Number – INH000000990. ICICI Securities Limited SEBI Registration is INZ000183631 for stock broker. Registered Office Address: ICICI Venture House, Appasaheb Marathe Marg, Prabhadevi, Mumbai – 400 025. CIN: L67120MH1995PLC086241, Tel: (91 22) 6807 7100. ICICI Securities is a subsidiary of ICICI Bank which is India's largest private sector bank and has its various subsidiaries engaged in businesses of housing finance, asset management. Iffe insurance, general insurance, energl insurance, energl insurance.

Investments in securities market are subject to market risks. Read all the related documents carefully before investing.

Registration granted by Sebi and certification from NISM in no way guarantee performance of the intermediary or provide any assurance of returns to investors. None of the research recommendations promise or guarantee any assured, minimum or risk-free return to the investors.

Name of the Compliance officer (Research Analyst): Mr. Atul Agrawal
Contact number: 022-40701000 E-mail Address: complianceofficer@icicisecurities.com

For any queries or grievances: Mr. Prabodh Avadhoot Email address: headservicequality@icicidirect.com Contact Number: 18601231122

ICICI Securities is one of the leading merchant bankers/ underwriters of securities and participate in virtually all securities trading markets in India. We and our associates might have investment banking and other business relationship with a significant percentage of companies covered by our Investment Research Department. ICICI Securities and its analysts, persons reporting to analysts and their relatives are generally prohibited from maintaining a financial interest in the securities or derivatives of any companies that the analysts cover.

Recommendation in reports based on technical and derivative analysis centre on studying charts of a stock's price movement, outstanding positions, trading volume etc as opposed to focusing on a company's fundamentals and, as such, may not match with the recommendation in fundamental reports. Investors may visit icicidirect.com to view the Fundamental and Technical Research Reports.

Our proprietary trading and investment businesses may make investment decisions that are inconsistent with the recommendations expressed herein.

The information and opinions in this report have been prepared by ICICI Securities and are subject to change without any notice. The report and information contained herein is strictly confidential and meant solely for the selected recipient and may not be altered in any way, transmitted to, copied or distributed, in part or in whole, to any other person or to the media or reproduced in any form, without prior written consent of ICICI Securities. While we would endeavour to update the information herein on a reasonable basis, ICICI Securities is under no obligation to update or keep the information current. Also, there may be regulatory, compliance or other reasons that may prevent ICICI securities from doing so. Non-rated securities indicate that rating on a particular security has been suspended temporarily and such suspension is in compliance with applicable regulations and/or ICICI Securities policies, in circumstances where ICICI Securities might be acting in an advisory capacity to this company, or in certain other circumstances.

This report is based on information obtained from public sources and sources believed to be reliable, but no independent verification has been made nor is its accuracy or completeness guaranteed. This report and information herein is solely for informational purpose and shall not be used or considered as an offer document or solicitation of offer to buy or sell or subscribe for securities or other financial instruments. Though disseminated to all the customers simultaneously, not all customers may receive this report as a seme time. ICICI Securities will not treat recipients as customers by virtue of their receiving this report. Nothing in this report constitutes investment, legal, accounting and tax advice or a representation that any investments or strategy is suitable or propriate to your specific circumstances. The securities discussed and opinions expressed in this report may not be suitable for all investors, who must make their own investment deicisions, based on their own investment objectives, financial positions and needs of specific recipient. This may not be taken in substitution for the exercise of independent judgment by any recipient. The recipient should independently evaluate the investment risks. The value and return on investment may vary because of changes in interest rates, foreign exchange rates or any other reason. ICICI Securities accepts no liabilities whatsoever for any loss or damage of any kind arising out of the use of this report. Past performance is not necessarily a guide to future performance. Investors are advised to see Risk Disclosure Document to understand the risks associated before investing in the securities markets. Actual results may differ materially from those set forth in projections. Forward-looking statements are not predictions and may be subject to change without notice.

ICICI Securities or its associates might have managed or co-managed public offering of securities for the subject company or might have been mandated by the subject company for any other assignment in the past twelve months.

ICICI Securities or its associates might have received any compensation from the companies mentioned in the report during the period preceding twelve months from the date of this report for services in respect of managing or co-managing public offerings, corporate finance, investment banking or merchant banking, brokerage services or other advisory service in a merger or specific transaction.

ICICI Securities or its associates might have received any compensation for products or services other than investment banking or merchant banking or brokerage services from the companies mentioned in the report in the past twelve months.

ICICI Securities encourages independence in research report preparation and strives to minimize conflict in preparation of research report. ICICI Securities or its analysts did not receive any compensation or other benefits from the companies mentioned in the report or third party in connection with preparation of the research report. Accordingly, neither ICICI Securities nor Research Analysts and their relatives have any material conflict of interest at the time of publication of this report.

Compensation of our Research Analysts is not based on any specific merchant banking, investment banking or brokerage service transactions.

ICICI Securities or its subsidiaries collectively or Research Analysts or their relatives do not own 1% or more of the equity securities of the Company mentioned in the report as of the last day of the month preceding the publication of the research report.

Disclaimer



Since associates of ICICI Securities and ICICI Securities as an entity are engaged in various financial service businesses, they might have financial interests or actual/ beneficial ownership of one percent or more or other material conflict of interest in various companies including the subject company/companies mentioned in this report.

ICICI Securities may have issued other reports that are inconsistent with and reach different conclusion from the information presented in this report.

Neither the Research Analysts nor ICICI Securities have been engaged in market making activity for the companies mentioned in the report.

We submit that no material disciplinary action has been taken on ICICI Securities by any Regulatory Authority impacting Equity Research Analysis activities.

This report is not directed or intended for distribution to, or use by, any person or entity who is a citizen or resident of or located in any locality, state, country or other jurisdiction, where such distribution, publication, availability or use would be contrary to law, regulation or which would subject ICICI Securities and affiliates to any registration or licensing requirement within such jurisdiction. The securities described herein may or may not be eligible for sale in all jurisdictions or to certain category of investors. Persons in whose possession this document may come are required to inform themselves of and to observe such restriction.